

FOREST VILLAS

FLOOR PLANS



Forest Villas

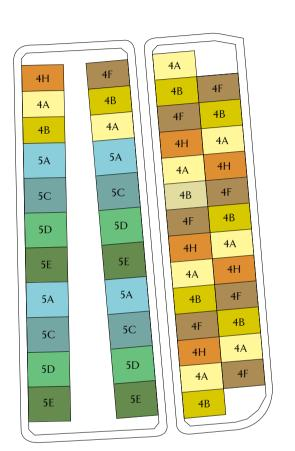
Unique forest-style living

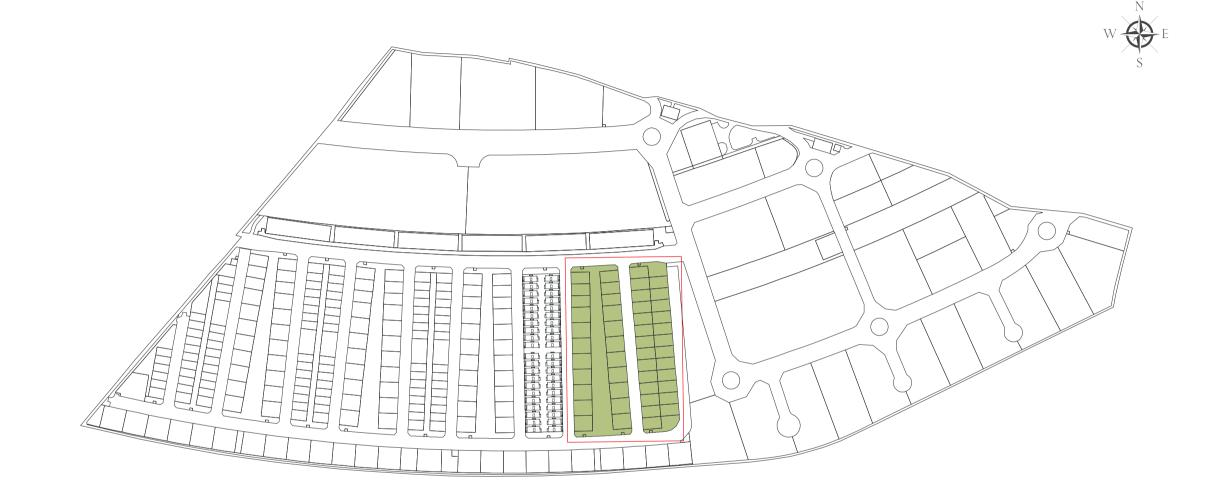
The most exclusive development at Sobha Hartland, Hartland Forest Villas embrace the beauty of natural living with modern day luxuries at every corner and truly blend the beauty and energy of the natural outdoors with the best of our contemporary world.

Forest Villas are luxurious and contemporary 4 and 5 bedroom villas within the Hartland Estates gated community. Each villa features floor-to-ceiling windows that offer magnificent panoramas of the surrounding forest-inspired landscape, a private pool and pool deck, backyard and courtyard and a private lift (only 5 bedroom).


Forest Villas are spacious L-shaped villas and range from 6,153.40 sq. ft. (571.6.4 sq. m.) to 9,581.06 sq. ft. (890.1 sq. m.)

LOCATION PLAN HARTLAND FOREST VILLAS LOCATION PLAN









UNIT TYPES

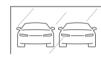
4 BR	SIZE		
TDN	SQ. FT.	SQ. M.	
4A	6,865.01	637.7	
4B	6,153.40	571.6	
4F	6,485.26	602.5	
4H	6,393.76	593.9	

5 BR	SIZE		
) DK	SQ. FT.	SQ. M.	
5A	8,805.42	818.0	
5C	8,383.15	778.8	
5D	9,581.06	890.1	
5 E	8,878.83	824.8	

VILLA FEATURES











OPTIONAL GLASS PANEL GARAGE

FAMILY LOUNGE





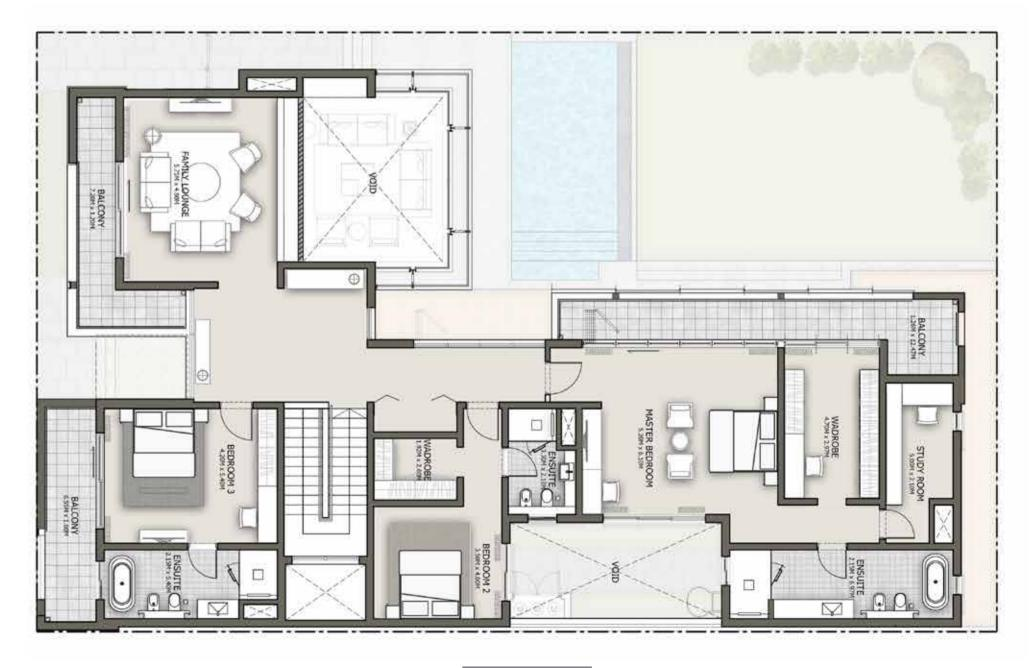






VILLA 4A

GROUND FLOOR



4 BEDROOM









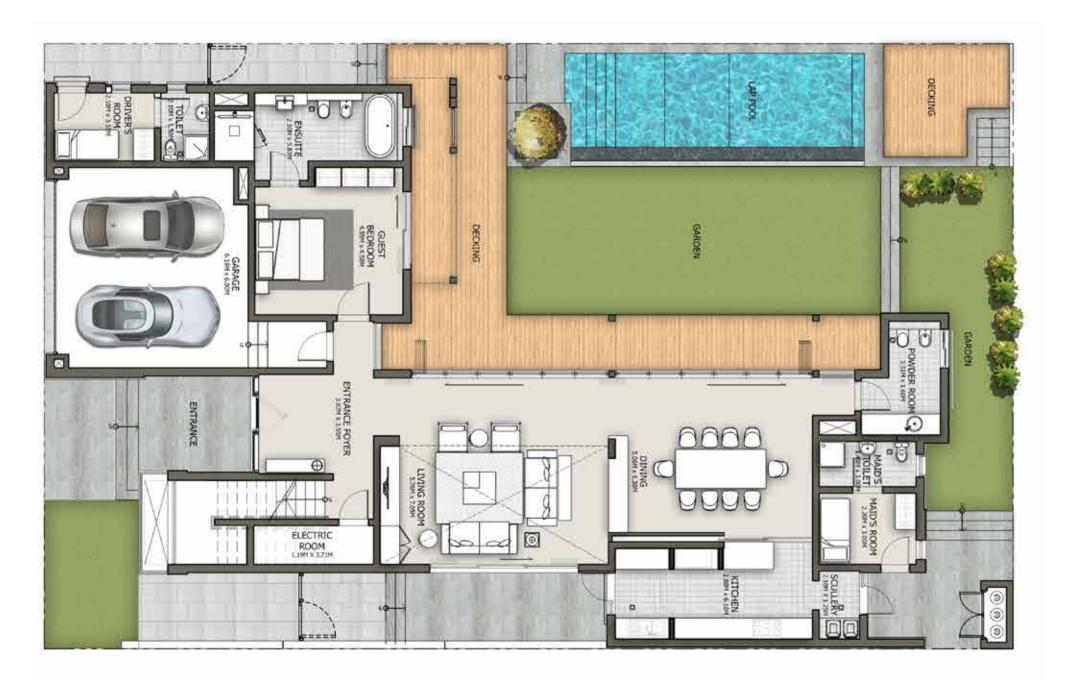


GROUND FLOOR



4 BEDROOM













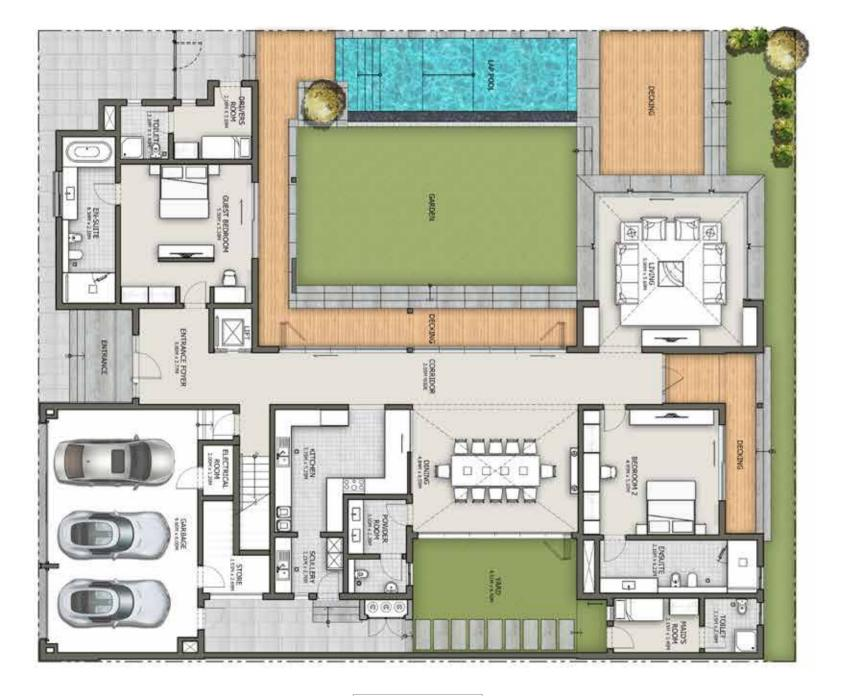


















VILLA 5E



5 BEDROOM

SOBHA HARTLAND SALES GALLERY

Sobha Hartland Mohammed Bin Rashid City Dubai United Arab Emirates SOBHA BRAND STUDIO

Umm Al Sheif Sheikh Zayed Road Dubai United Arab Emirates 800 999 999 sobharealty.com

