

DUBAIHILLS ESTATE MBR CITY

PARK HEIGHTS I





7 MINUTES
WALK TO THE MALL

DIRECT ACCESS
TO BOULEVARD

5 MINUTESWALK TO
THE CENTRAL PARK











PARK HEIGHTS I AT DUBAI HILLS ESTATE





DUBAI HILLS ESTATE

Burj Khalifa 10 Minutes

The Dubai Mall10 Minutes

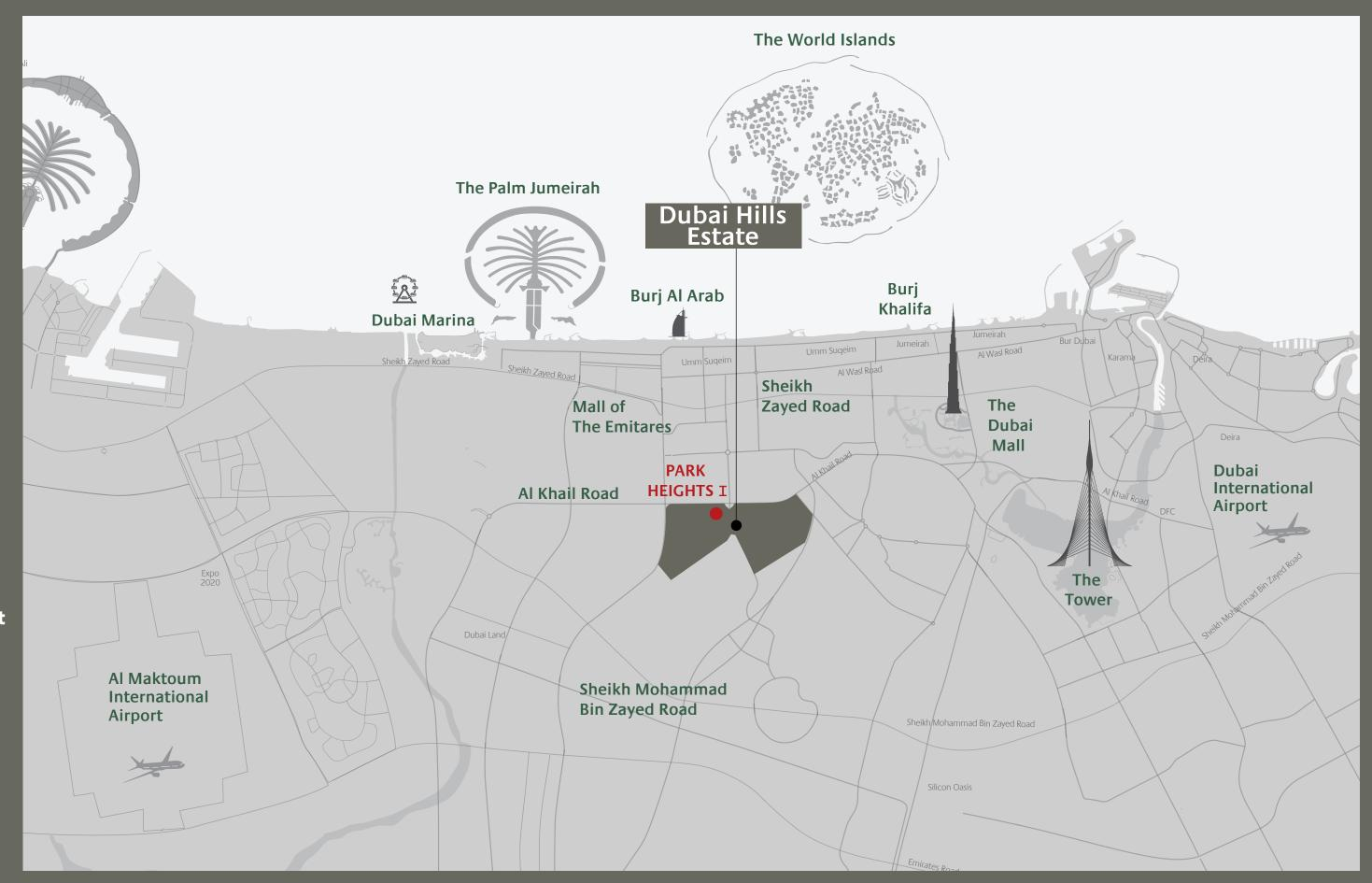
Dubai Marina 10 Minutes

Jumeirah Beach 12 Minutes **The Tower - DCH**15 Minutes

Dubai Intl Airport Al Maktoum Airport 20 Minutes 35 Minutes

DISTANCES ARE APPROXIMATE







FLOOR PLANS

DUBAI HILLS

ESTATE

PARK HEIGHTS I



1 BEDROOM APARTMENT

| LEVEL | UNIT NO | UNIT AREA | | BALCONY AREA | | TOTAL AREA | |
|-------|---------|-----------|--------|--------------|-------|------------|--------|
| | | SQM | SQFT. | SQM. | SQFT. | SQM. | SQFT. |
| | UNIT 01 | 54.25 | 583.94 | 5.53 | 59.52 | 59.78 | 643.46 |
| | UNIT 02 | 54.25 | 583.94 | 5.53 | 59.52 | 59.78 | 643.46 |
| | UNIT 06 | 54.17 | 583.08 | 5.53 | 59.52 | 59.70 | 642.60 |
| | UNIT 07 | 54.17 | 583.08 | 5.53 | 59.52 | 59.70 | 642.60 |
| 1-15 | UNIT 08 | 54.17 | 583.08 | 5.53 | 59.52 | 59.70 | 642.60 |
| | UNIT 09 | 54.17 | 583.08 | 5.53 | 59.52 | 59.70 | 642.60 |
| | UNIT 11 | 55.25 | 594.71 | 5.53 | 59.52 | 60.78 | 654.23 |
| | UNIT 14 | 54.25 | 583.94 | 5.53 | 59.52 | 59.78 | 643.46 |
| | UNIT 01 | 54.29 | 584.37 | 5.53 | 59.52 | 59.82 | 643.89 |
| | UNIT 02 | 54.29 | 584.37 | 5.53 | 59.52 | 59.82 | 643.89 |
| | UNIT 06 | 54.19 | 583.30 | 5.53 | 59.52 | 59.72 | 642.82 |
| | UNIT 07 | 54.19 | 583.30 | 5.53 | 59.52 | 59.72 | 642.82 |
| 16-18 | UNIT 08 | 54.19 | 583.30 | 5.53 | 59.52 | 59.72 | 642.82 |
| | UNIT 09 | 54.19 | 583.30 | 5.53 | 59.52 | 59.72 | 642.82 |
| | UNIT 11 | 55.27 | 594.92 | 5.53 | 59.52 | 60.80 | 654.44 |
| | UNIT 14 | 54.25 | 583.94 | 5.53 | 59.52 | 59.78 | 643.46 |





DUBAI HILLS

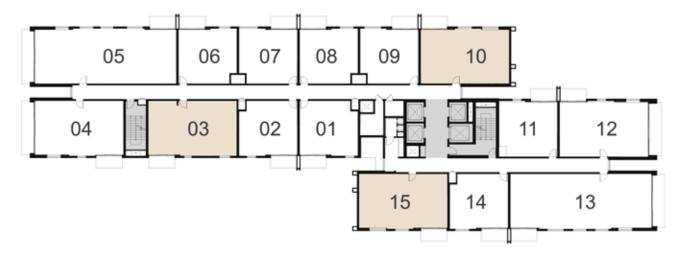
ESTATE

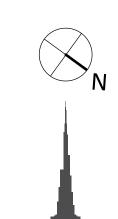
PARK HEIGHTS I



2 BEDROOM APARTMENT

| LEVEL | UNIT NO | UNIT AREA | | BALCONY AREA | | TOTAL AREA | |
|-------|---------|-----------|--------|--------------|-------|------------|--------|
| | | SQM | SQFT. | SQM. | SQFT. | SQM. | SQFT. |
| 1-15 | UNIT 03 | 83.37 | 897.39 | 5.53 | 59.52 | 88.90 | 956.91 |
| | UNIT 10 | 83.31 | 896.74 | 5.53 | 59.52 | 88.84 | 956.26 |
| | UNIT 15 | 83.22 | 895.77 | 5.53 | 59.52 | 88.75 | 955.29 |
| 16-18 | UNIT 03 | 83.28 | 896.42 | 5.53 | 59.52 | 88.81 | 955.94 |
| | UNIT 10 | 83.44 | 898.14 | 5.53 | 59.52 | 88.97 | 957.66 |
| | UNIT 15 | 83.36 | 897.28 | 5.69 | 61.25 | 89.05 | 958.53 |







DUBAI HILLS

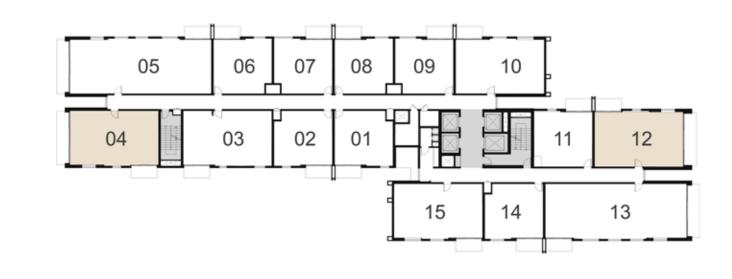
ESTATE

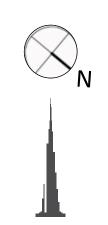
PARK HEIGHTS I



2 BEDROOM APARTMENT

| LEVEL | UNIT NO | UNIT AREA | | BALCONY AREA | | TOTAL AREA | |
|-------|---------|-----------|--------|--------------|--------|------------|---------|
| LEVEL | | SQM | SQFT. | SQM. | SQFT. | SQM. | SQFT. |
| | UNIT 04 | 82.72 | 890.39 | 16.74 | 180.19 | 99.46 | 1070.58 |
| 1-15 | UNIT 12 | 83.89 | 902.98 | 16.82 | 181.05 | 100.71 | 1084.03 |
| | UNIT 04 | 82.60 | 889.10 | 16.77 | 180.51 | 99.37 | 1069.61 |
| 16-18 | UNIT 12 | 83.91 | 903.20 | 16.61 | 178.79 | 100.52 | 1081.99 |







ESTATE

PARK HEIGHTS I

| LEVEL | UNIT NO | UNIT AREA | | BALCONY AREA | | TOTAL AREA | |
|-------|---------|-----------|---------|--------------|--------|------------|---------|
| LEVEL | | SQM | SQFT. | SQM. | SQFT. | SQM. | SQFT. |
| | UNIT 05 | 132.19 | 1422.88 | 16.98 | 182.77 | 149.17 | 1605.65 |
| 1-15 | UNIT 13 | 132.24 | 1423.42 | 16.66 | 179.33 | 148.90 | 1602.75 |
| | UNIT 05 | 132.21 | 1423.10 | 16.77 | 180.51 | 148.98 | 1603.61 |
| 16-18 | UNIT 13 | 132.27 | 1423.74 | 16.54 | 178.04 | 148.81 | 1601.78 |





