

TOWER A

I BEDROOM

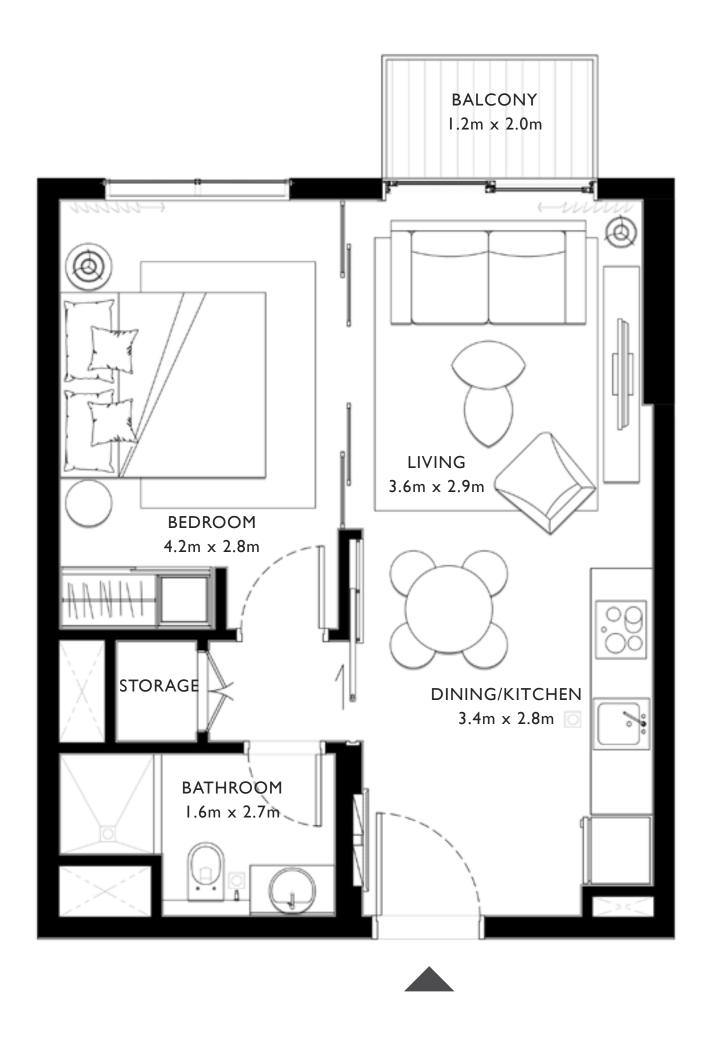
UNIT 07 & 08 | LEVEL 01, 02-10, 11, 12-16

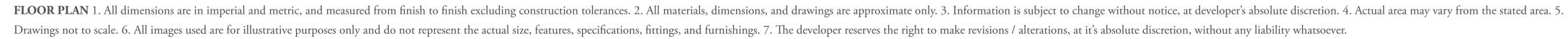
SUITE AREA	449.39 SQ.FT.	41.75 SQ.M.
BALCONY AREA	26.37 SQ.FT.	2.45 SQ.M.
TOTAL AREA	475.76 SQ.FT.	44.20 SQ.M.
unit 09	LEVEL 01, 02-10, 1	1, 12-16
SUITE AREA	455.42 SQ.FT.	42.31 SQ.M.
BALCONY AREA	26.37 SQ.FT.	2.45 SQ.M.
TOTAL AREA	481.79 SQ.FT.	44.76 SQ.M.
UNIT 04	LEVEL 01, 02-10, 1	1, 12-16
SUITE AREA	458.97 SQ.FT.	42.64 SQ.M.
BALCONY AREA	26.05 SQ.FT.	2.42 SQ.M.
TOTAL AREA	485.02 SQ.FT.	45.06 SQ.M.
U	nit 15 Level 01	
UN	IT 16 LEVEL 02-10	0
SUITE AREA	449.93 SQ.FT.	41.80 SQ.M.
BALCONY AREA	26.05 SQ.FT.	2.42 SQ.M.
TOTAL AREA	475.98 SQ.FT.	44.22 SQ.M.
U	NIT 16 LEVEL 01	
	IT 17 LEVEL 02-10	0
SUITE AREA	455.74 SQ.FT.	42.34 SQ.M.
BALCONY AREA	26.05 SQ.FT.	2.42 SQ.M.
TOTAL AREA	481.79 SQ.FT.	44.76 SQ.M.

UNIT | | , | 2 | LEVEL 0 | UNIT | | , | 2 | LEVEL 02-10

_	SUITE AREA	459.62 SQ.FT.	42.70 SQ.M.	_
	BALCONY AREA	26.05 SQ.FT.	2.42 SQ.M.	
	TOTAL AREA	485.67 SQ.FT.	45.12 SQ.M.	







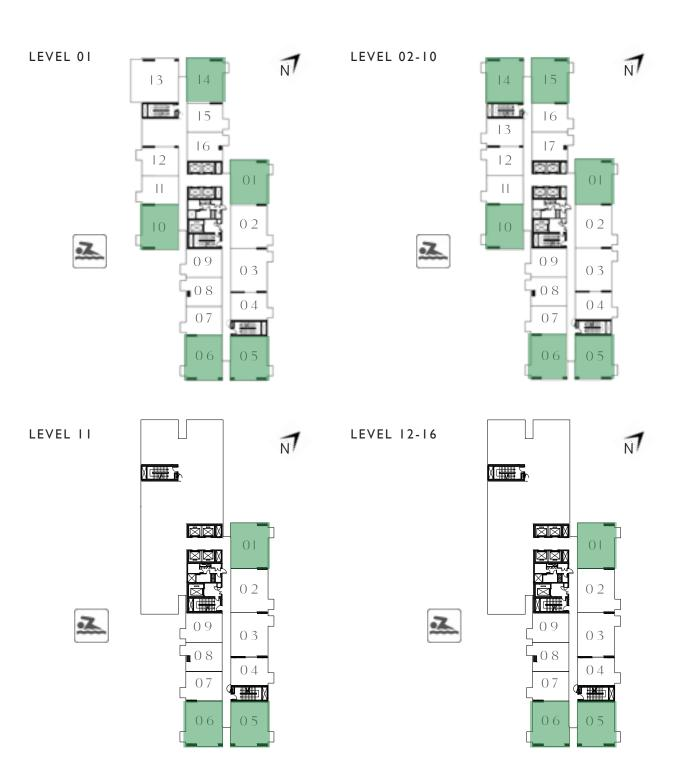


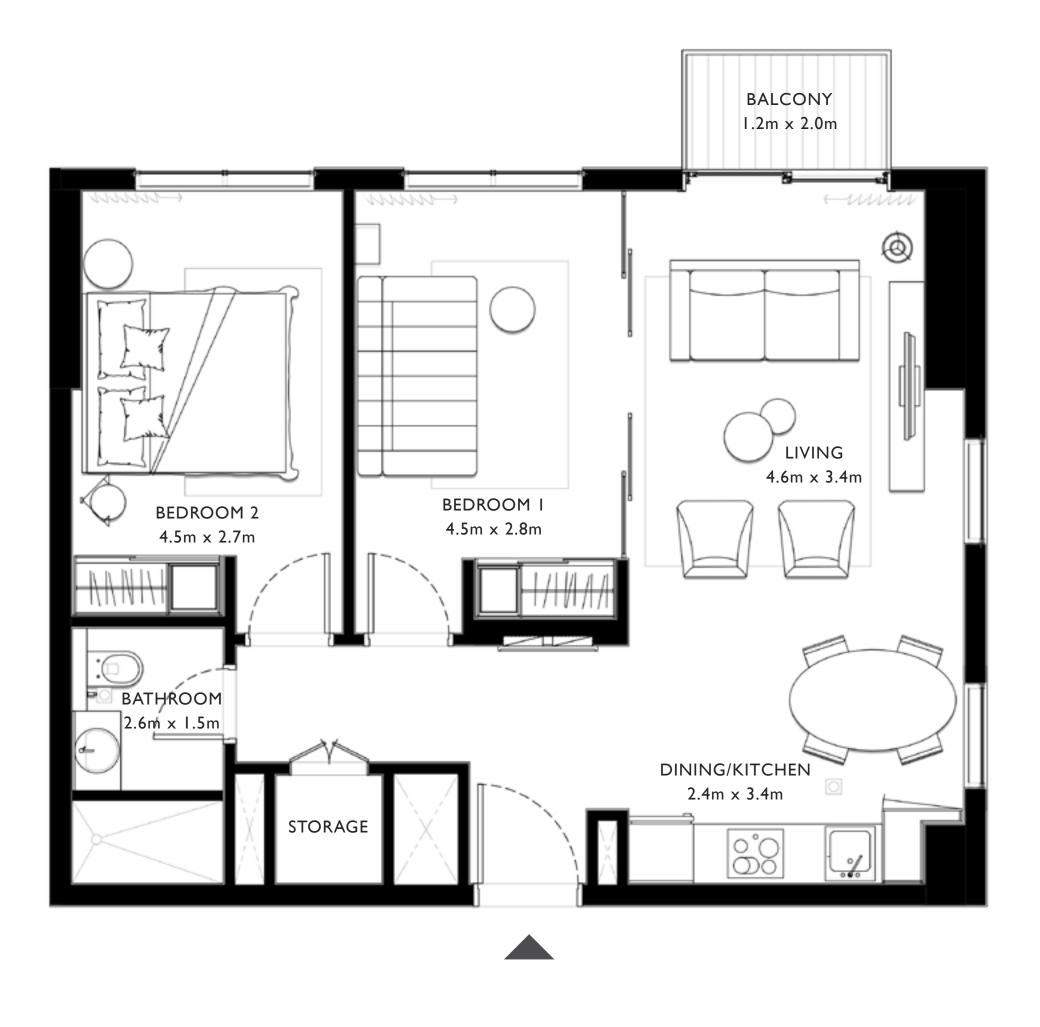
TOWER A

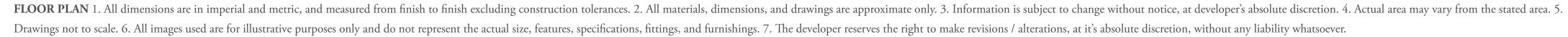
2 BEDROOM

UNIT 06 | LEVEL 01, 02-10, 11, 12-16

SUITE AREA	700.62 SQ.FT.	65.09 SQ.M.
BALCONY AREA	26.37.FT.	2.45 SQ.M.
TOTAL AREA	726.99 SQ.FT.	67.54 SQ.M.
UNIT 01	LEVEL 01, 02-10, 1	1, 12-16
SUITE AREA	715.48 SQ.FT.	66.47 SQ.M.
BALCONY AREA	26.05 SQ.FT.	2.42 SQ.M.
TOTAL AREA	741.53 SQ.FT.	68.89 SQ.M.
UNIT 05	LEVEL 01, 02-10, 1	1, 12-16
SUITE AREA	715.48 SQ.FT.	66.47 SQ.M.
BALCONY AREA	26.37 SQ.FT.	2.45 SQ.M.
TOTAL AREA	741.85 SQ.FT.	68.92 SQ.M.
	10 LEVEL 01, 02 T 14 LEVEL 02-1	
SUITE AREA	715.80 SQ.FT.	66.50 SQ.M.
BALCONY AREA	26.05 SQ.FT.	2.42 SQ.M.
TOTAL AREA	741.85 SQ.FT.	68.92 SQ.M.
1U	NIT 14 LEVEL 01	
UNI	T 15 LEVEL 02-1	0
SUITE AREA	700.95 SQ.FT.	65.12 SQ.M.
BALCONY AREA	26.05 SQ.FT.	2.42 SQ.M.
TOTAL AREA	727.00 SQ.FT.	67.54 SQ.M.









TOWER A

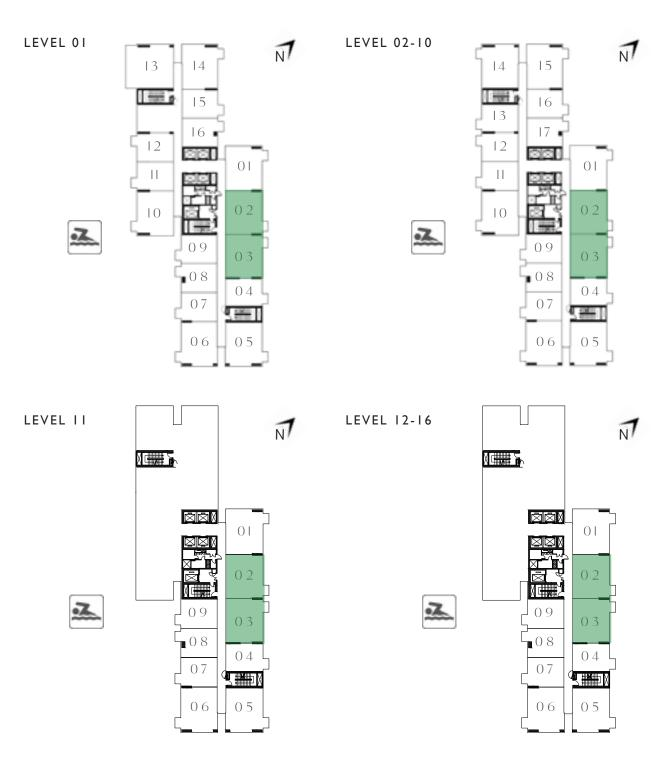
2 BEDROOM

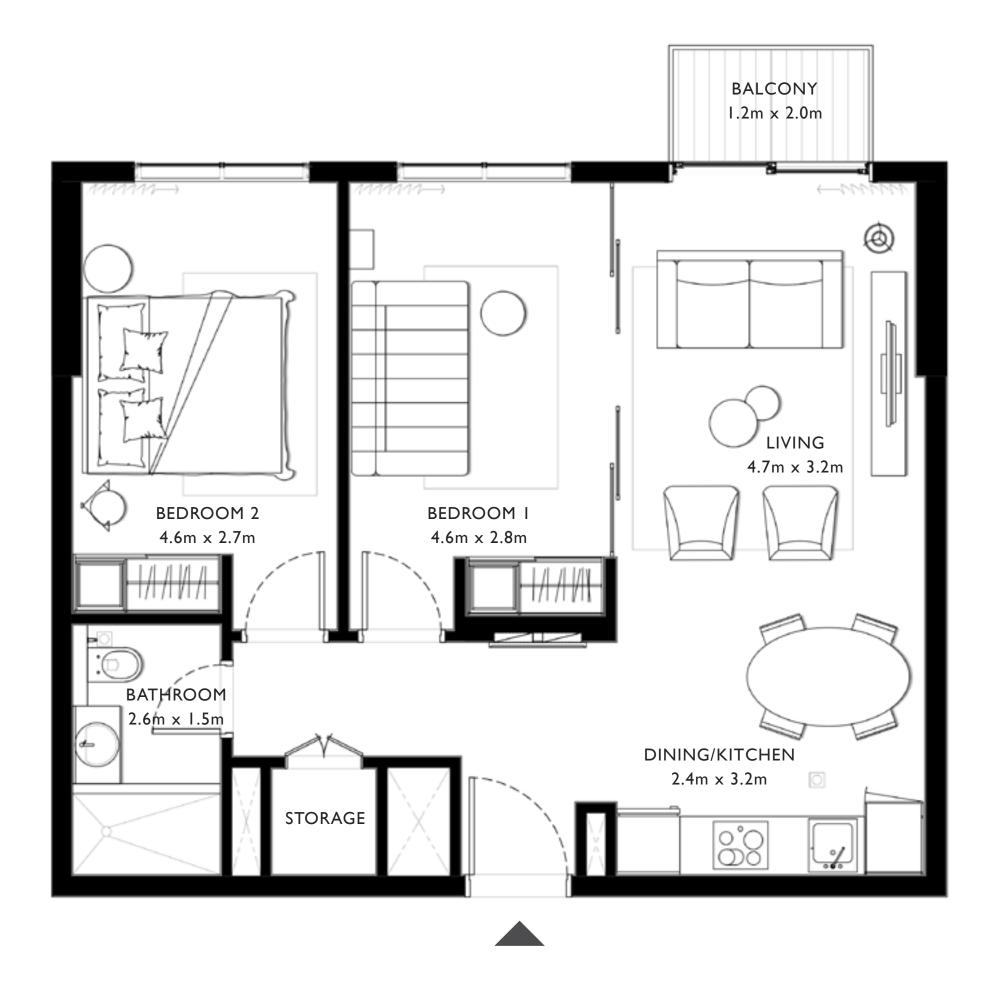
UNIT 02 | LEVEL 01, 02-10, 11, 12-16

SUITE AREA	697.29 SQ.FT.	64.78 SQ.M.
BALCONY AREA	26.05 SQ.FT.	2.42 SQ.M.
TOTAL AREA	723.34 SQ.FT.	67.20 SQ.M.

UNIT 03 | LEVEL 01, 02-10, 11, 12-16

SUITE AREA	698.79 SQ.FT.	64.92 SQ.M.
BALCONY AREA	26.05 SQ.FT.	2.42 SQ.M.
TOTAL AREA	724.84 SQ.FT.	67.34 SQ.M.







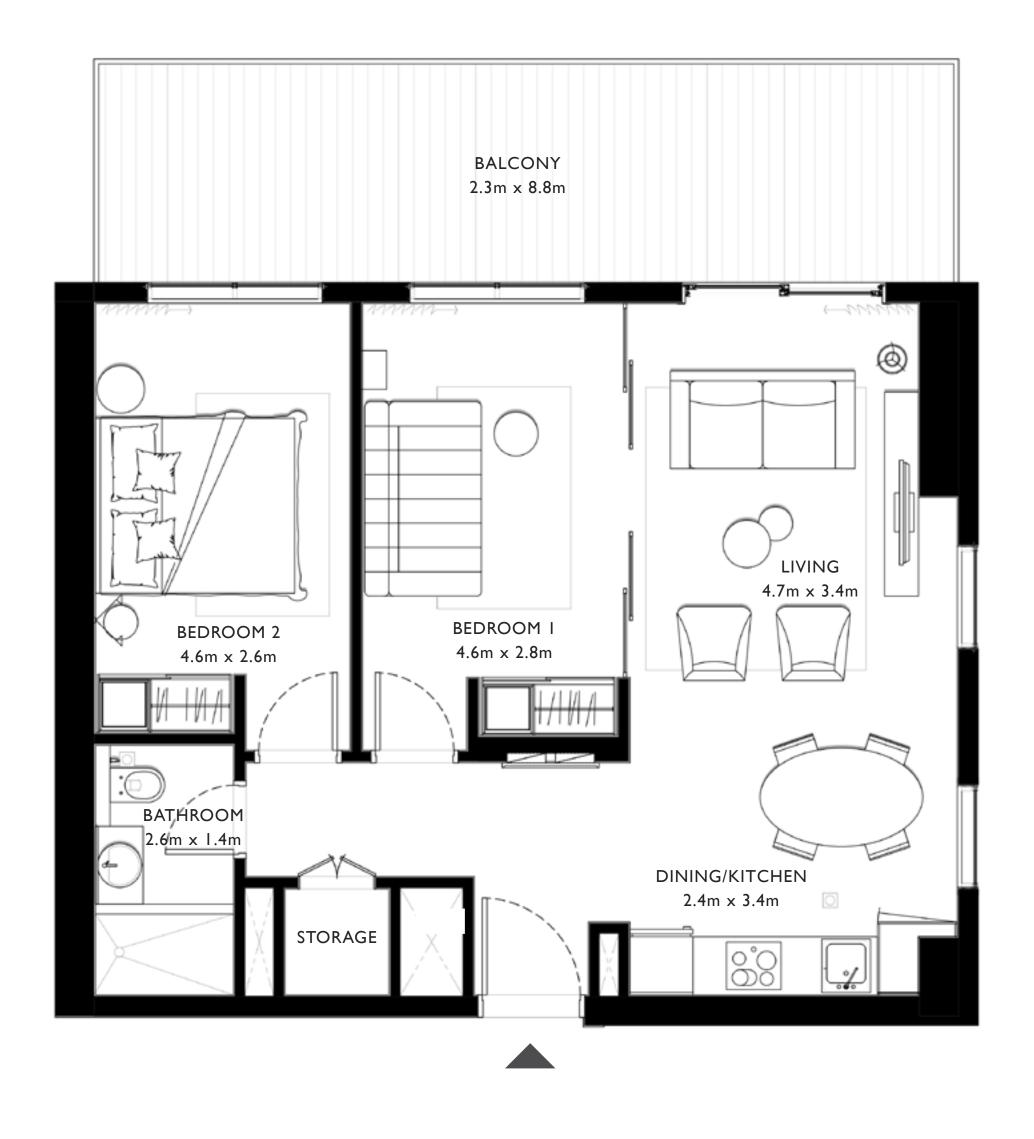
TOWER A

2 BEDROOM

UNIT 13 | LEVEL 01

SUITE AREA	715.48 SQ.FT.	66.47 SQ.M.
BALCONY AREA	223.03 SQ.FT.	20.72 SQ.M.
TOTAL AREA	938.51 SQ.FT.	87.19 SQ.M.









TOWER B

I BEDROOM

UNIT 04 & 05 | LEVEL 01 UNIT 07 & 08 | LEVEL 02-14, 15, 16-18

UNIT 08, 09, 10 | LEVEL 01 UNIT 11, 12, 13 | LEVEL 02-14

SUITE AREA	449.39 SQ.FT.	41.75 SQ.M.
BALCONY AREA	26.37 SQ.FT.	2.45 SQ.M.
TOTAL AREA	475.76 SQ.FT.	44.20 SQ.M.

SUITE AREA	459.62 SQ.FT.	42.70 SQ.M.
BALCONY AREA	26.05 SQ.FT.	2.42 SQ.M.
TOTAL AREA	485.67 SQ.FT.	45.12 SQ.M.

LEVEL 01

UNIT 06 | LEVEL 01 UNIT 09 | LEVEL 02-14, 15, 16-18

SUITE AREA	455.42 SQ.FT.	42.31 SQ.M.
BALCONY AREA	26.37 SQ.FT.	2.45 SQ.M.
TOTAL AREA	481.79 SQ.FT.	44.76 SQ.M.

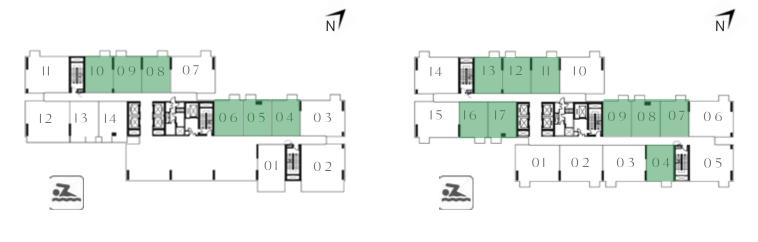
KEY PLAN - TOWER B

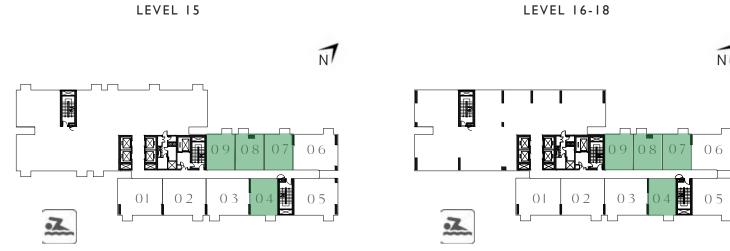
UNIT 04 LEVEL 02-14, 15, 16-18		
SUITE AREA	458.97 SQ.FT.	42.64 SQ.M.
BALCONY AREA	26.05 SQ.FT.	2.42 SQ.M.
TOTAL AREA	485.02 SQ.FT.	45.06 SQ.M.
UNI	IT 6 LEVEL 02-I	4
SUITE AREA	449.93 SQ.FT.	41.80 SQ.M.
BALCONY AREA	26.05 SQ.FT.	2.42 SQ.M.
TOTAL AREA	475.98 SQ.FT.	44.22 SQ.M.
UNI	IT 17 LEVEL 02-1	4
SUITE AREA	455.74 SQ.FT.	42.34 SQ.M.
BALCONY AREA	26.05 SQ.FT.	2.42 SQ.M.

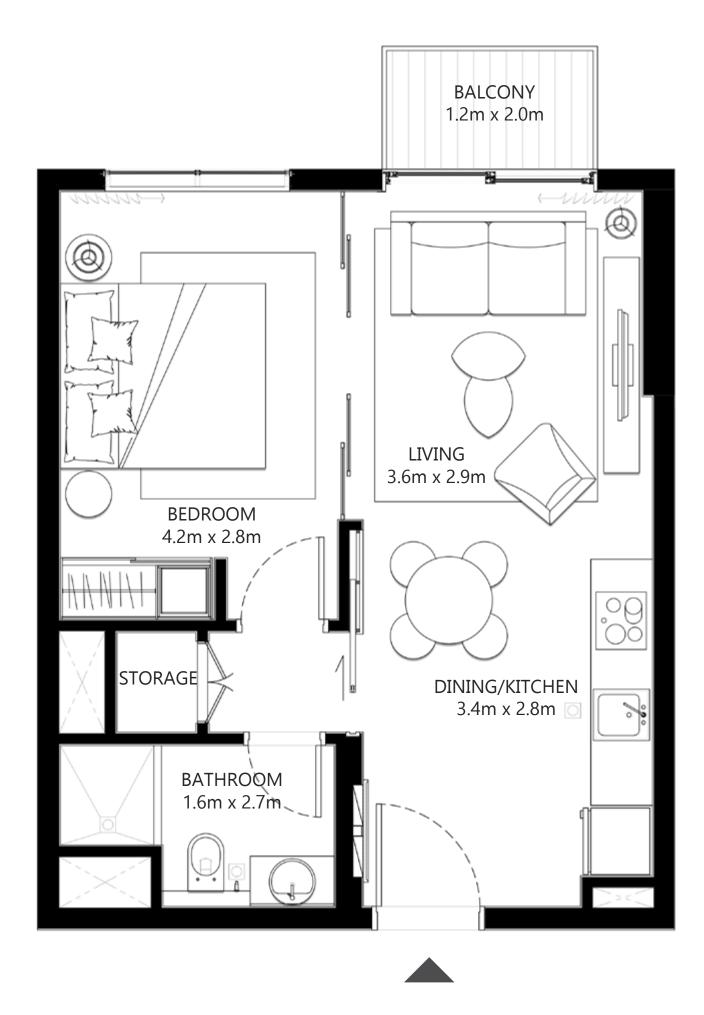
481.79 SQ.FT.

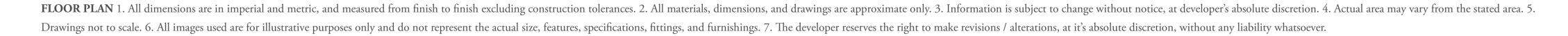
44.76 SQ.M.

TOTAL AREA









LEVEL 02-14



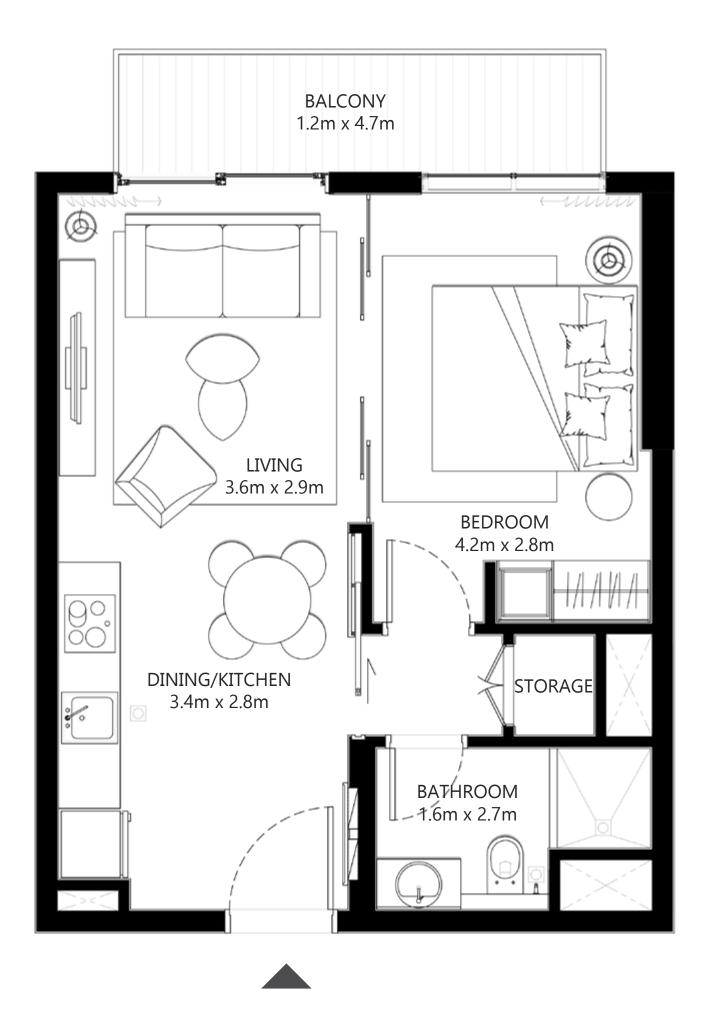
TOWER B

I BEDROOM

UNIT 13 | LEVEL 01

SUITE AREA	449.93 SQ.FT.	41.80 SQ.M.	
BALCONY AREA	60.17 SQ.FT.	5.59 SQ.M.	
TOTAL AREA	510.10 SQ.FT.	47.39 SQ.M.	
UNIT 14 LEVEL 01			
SUITE AREA	455.74 SQ.FT.	42.34 SQ.M.	
BALCONY AREA	66.41 SQ.FT.	6.17 SQ.M.	
TOTAL AREA	522.15 SQ.FT.	48.51 SQ.M.	





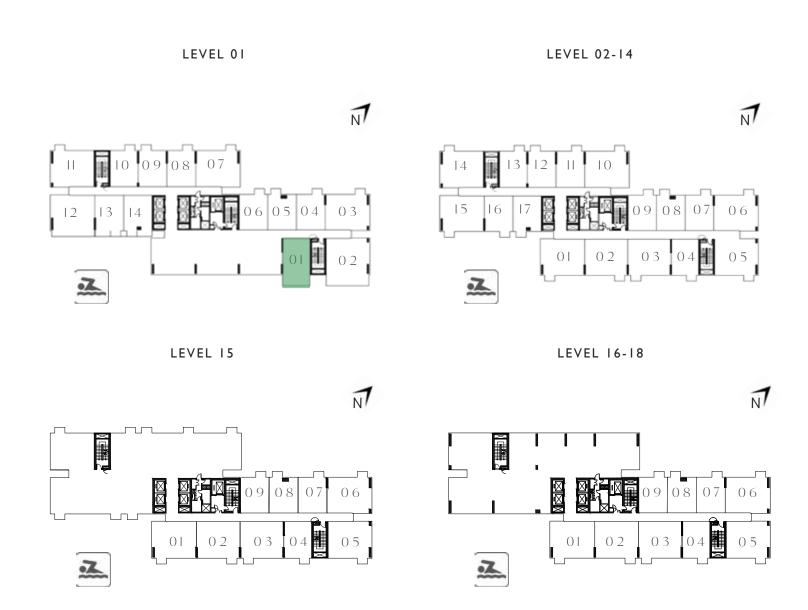


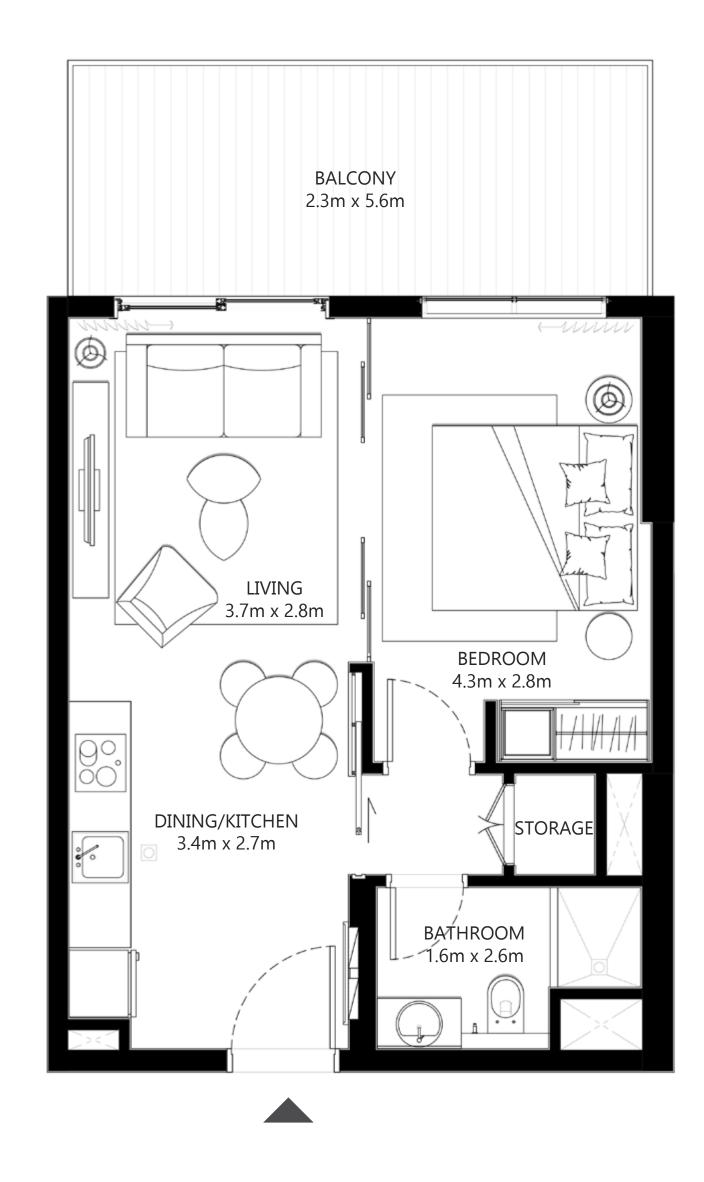
TOWER B

I BEDROOM

UNIT 01 | LEVEL 01

SUITE AREA	458.65 SQ.FT.	42.61 SQ.M.
BALCONY AREA	137.35 SQ.FT.	12.76 SQ.M.
TOTAL AREA	596.00 SQ.FT.	55.37 SQ.M.







TOWER B

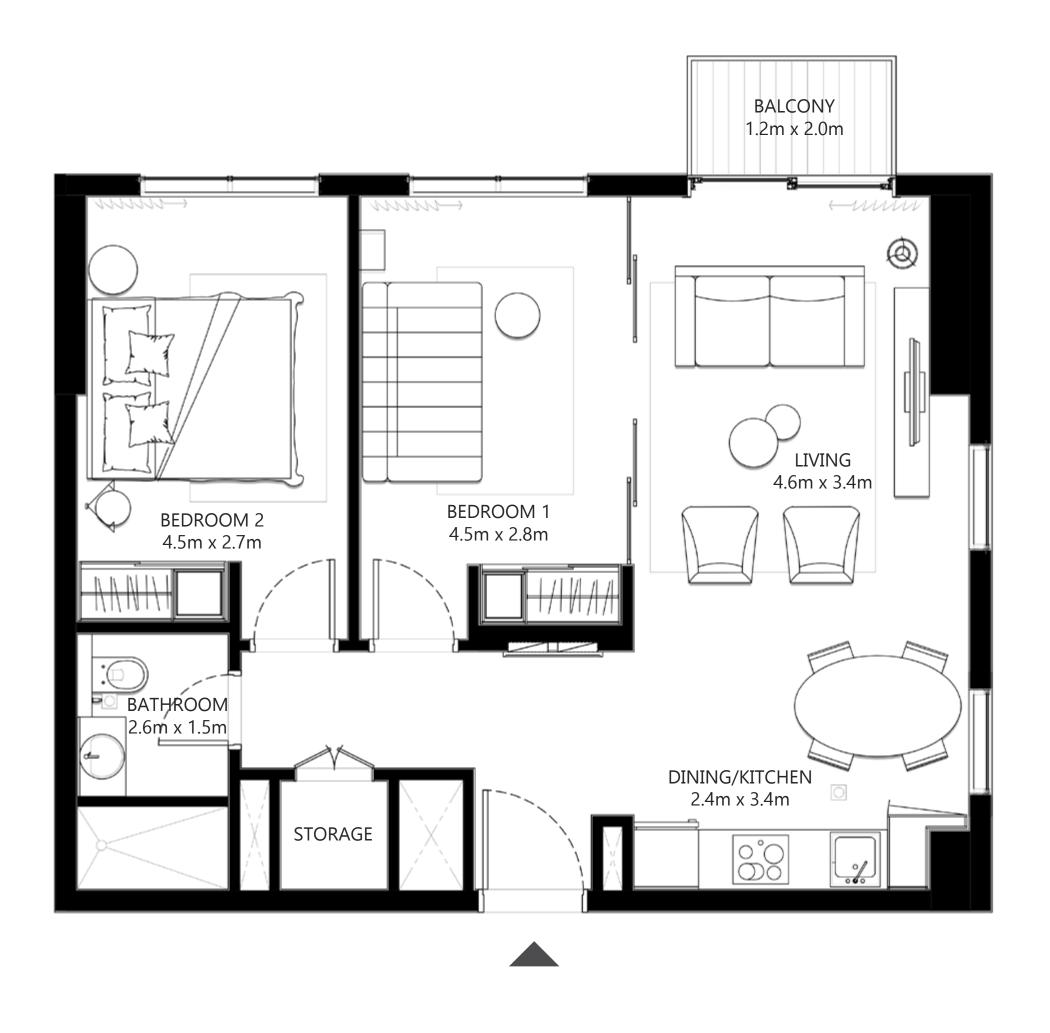
2 BEDROOM

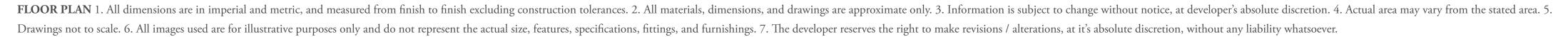
UNIT 03 | LEVEL 01
UNIT 06 | LEVEL 02-14, 15, 16-18

SUITE AREA	700.62 SQ.FT.	65.09 SQ.M.
BALCONY AREA	26.37.FT.	2.45 SQ.M.
TOTAL AREA	726.99 SQ.FT.	67.54 SQ.M.
UNIT 01	LEVEL 02-14, 15	, 6 - 8
SUITE AREA	715.48 SQ.FT.	66.47 SQ.M.
BALCONY AREA	26.05 SQ.FT.	2.42 SQ.M.
TOTAL AREA	741.53 SQ.FT.	68.89 SQ.M.
UNIT 05 LEVEL 02-14, 15, 16-18		
SUITE AREA	715.48 SQ.FT.	66.47 SQ.M.

	BALCONY AREA	26.37 SQ.FT.	2.45 SQ.M.
	TOTAL AREA	741.85 SQ.FT.	68.92 SQ.M.
	UNIT (7 & II LEVEL OI	
	UNIT 10	& 4 LEVEL 02-14	1
	SUITE AREA	715.80 SQ.FT.	66.50 SQ.M.
	BALCONY AREA	26.05 SQ.FT.	2.42 SQ.M.
	TOTAL AREA	741.85 SQ.FT.	68.92 SQ.M.
UNIT 15 LEVEL 02-14			
	SUITE AREA	700.95 SQ.FT.	65.12 SQ.M.
	BALCONY AREA	26.05 SQ.FT.	2.42 SQ.M.
	TOTAL AREA	727.00 SQ.FT.	67.54 SQ.M.









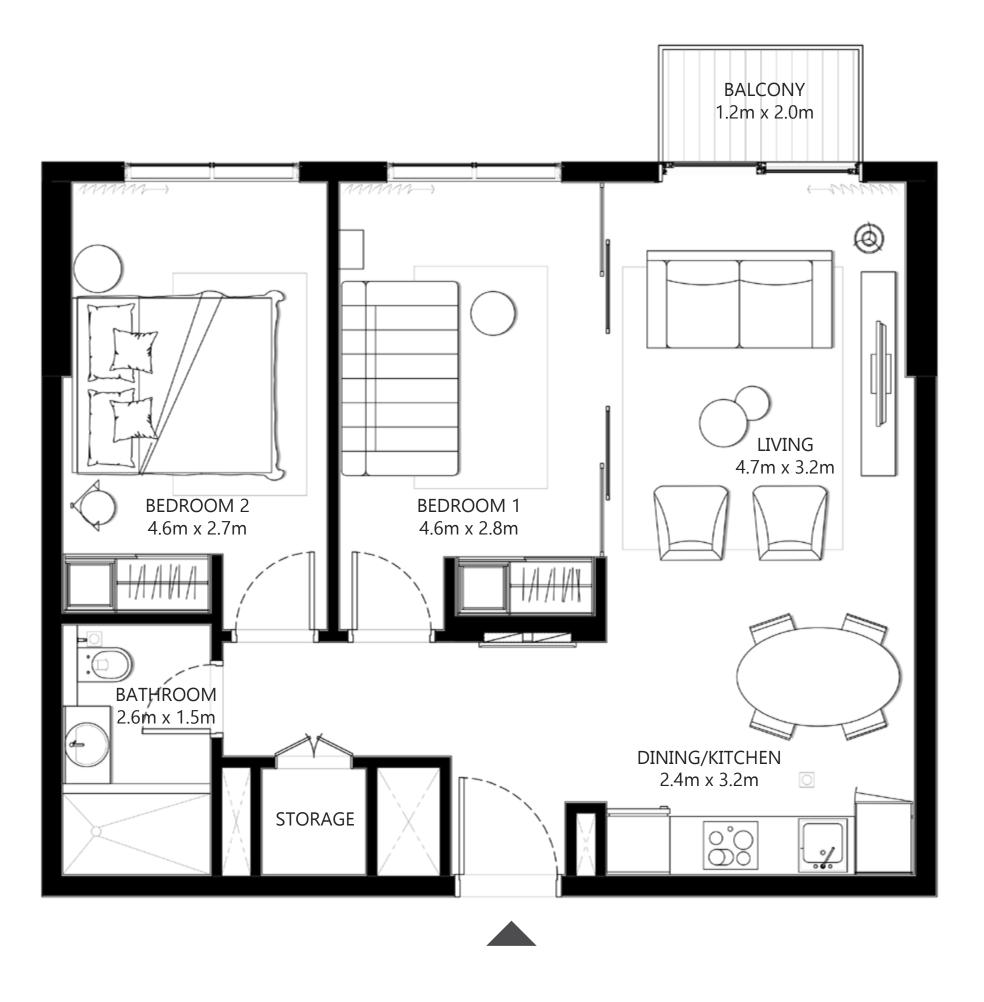
TOWER B

2 BEDROOM

UNIT 02 | LEVEL 02-14, 15, 16-18

SUITE AREA	697.29 SQ.FT.	64.78 SQ.M.
BALCONY AREA	26.05 SQ.FT.	2.42 SQ.M.
TOTAL AREA	723.34 SQ.FT.	67.20 SQ.M.
UNIT 03 LEVEL 02-14, 15, 16-18		
SUITE AREA	698.79 SQ.FT.	64.92 SQ.M.
BALCONY AREA	26.05 SQ.FT.	2.42 SQ.M.
TOTAL AREA	724.84 SQ.FT.	67.34 SQ.M.





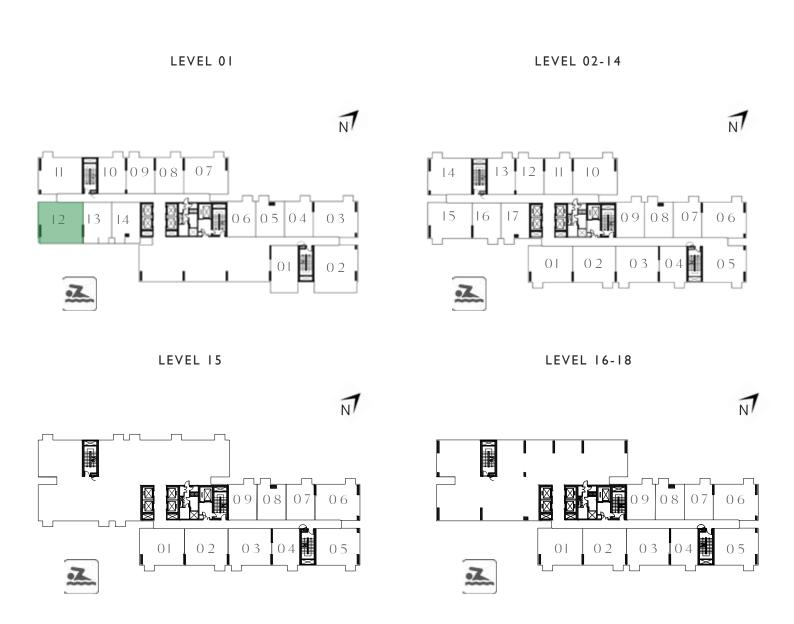


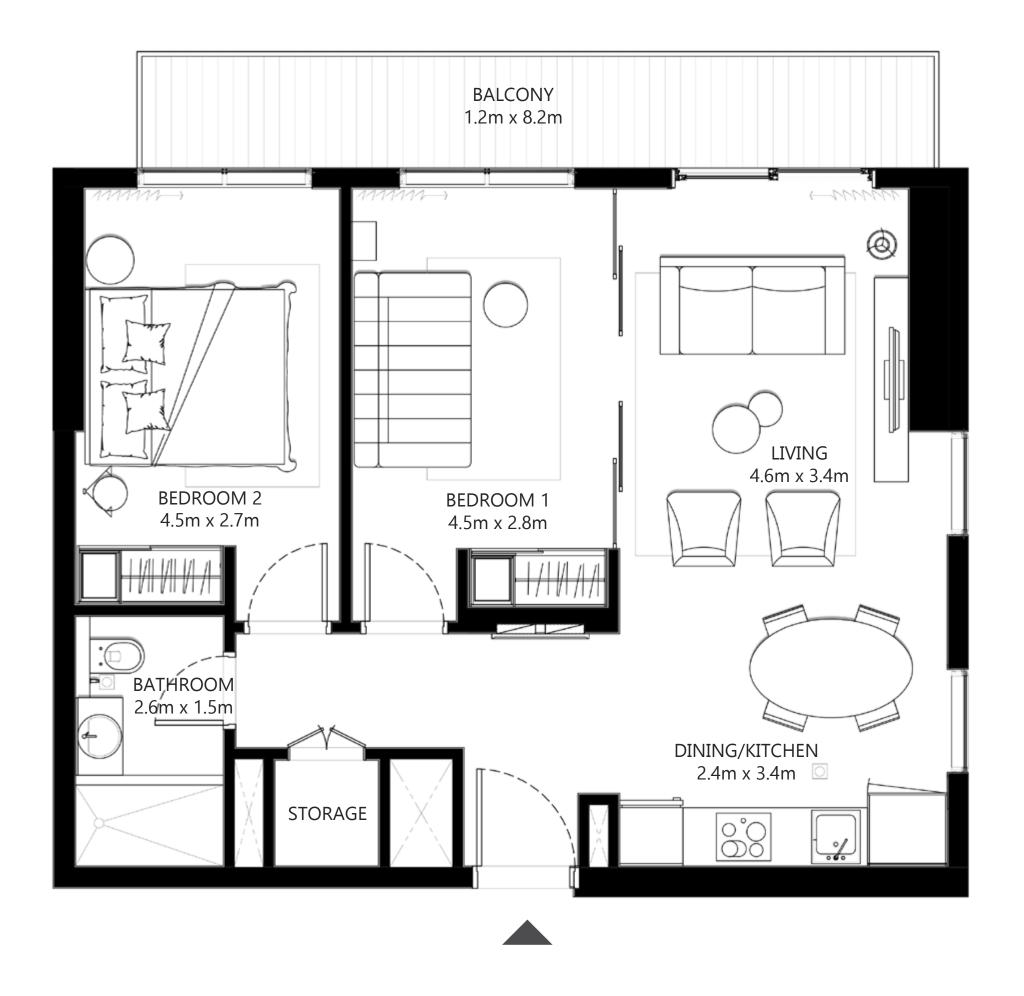
TOWER B

2 BEDROOM

UNIT 12 | LEVEL 01

SUITE AREA	700.95 SQ.FT.	65.12 SQ.M.
BALCONY AREA	102.80 SQ.FT.	9.55 SQ.M.
TOTAL AREA	803.75 SQ.FT.	74.67 SQ.M.







TOWER B

2 BEDROOM

UNIT 02 | LEVEL 01

SUITE AREA	715.48 SQ.FT.	66.47 SQ.M.
BALCONY AREA	215.92 SQ.FT.	20.06 SQ.M.
TOTAL AREA	931.40 SQ.FT.	86.53 SQ.M.

